

### KITCHENS DIAMANTE 70

GRIDDLE PLATES

Model
D74/10FTE

Code CR0994509

### General characteristics

Stainless steel outer coatings and feet.

Worktops made of 1,5 mm thick, brushed AISI 304 stainless steel.

Adjustable worktop height from 840 to 900 mm.

Contoured control panels with controls tilted towards the operator.

Large knobs that do not protrude from the machine structure.

Range modularity: 200-400-600-800-1200.

Simple and effective coupling system.

Appliances set up for the plinth.

Vast accessory range.

Appliances in compliance with CE standards.

# ELECTRIC GRIDDLE WITH SMOOTH PLATE ON OPEN CUPBOARD



#### Technical/functional characteristics

Outer casing and feet in stainless steel. Adjustable worktop height, ranging from 840 to 900 mm. Recessed hot plate, 40 mm lower than worktop surface. Enamelled hot plate surface, with hard polished chrome plating, available in smooth, ribbed or mixed finish versions. Plate slants 10mm forwards. Large grease drawer. Electric model: incoloy armoured heaters.

Thermostatically-controlled temperature range from 110 to 280  $^{\circ}\text{C}.$  Safety thermostat.

Technical Data	
Model	D74/10FTE
Width (mm)	800,00
Depth (mm)	730,00
Height (mm)	870,00
VOLUME	0,80
WEIGHT	117,00
SUPPLY	EL
Gas power	
Electric power	10.8
Internal ovens dimension	
OVEN CAPACITY	
Plate dimensions (mm)	735x530x14.5
TANK DIMENSIONS	
Tank capacity (I)	



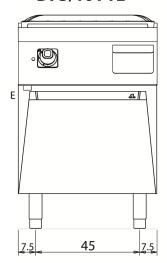
## KITCHENS DIAMANTE 70

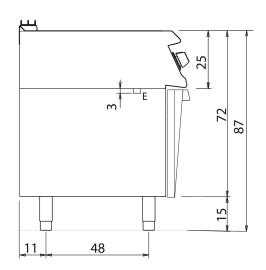
### **GRIDDLE PLATES**

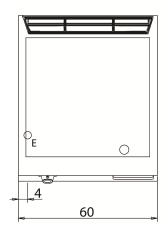
Model
D74/10FTE

Code CR0994509

### **D73/10 FTE**







### KEY

**E** power supply **G** gas connection **H2O** water inlet **S** water outlet

Connection	Power	Diameter	Supply
Gas connecton			
Electric connecton	10.8	400	
Cold water connecton			0
Hot water connecton			
Cold soft water connecton			
Drain (Ø)			
2° Drain (Ø)			

